CORNERSTONE RESEARCH

Securities Class Action Settlements

2007 Review and Analysis

Laura E. Simmons Ellen M. Ryan





Cornerstone Research specializes in assisting attorneys with the complex business issues encountered in litigation and regulatory proceedings. Our staff and experts possess distinctive skills and experience in using economic, financial, accounting, and marketing research to analyze the issues of a case and develop effective testimony. We provide objective, state-of-the-art analysis that has earned us a reputation for excellence and effectiveness.

We maintain a close relationship with many leading faculty and industry experts throughout the country and, through them, have access to even broader networks of expertise.

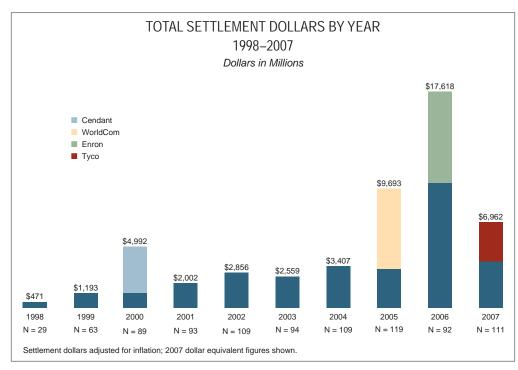
Essays such as this one are purposely brief, often summarizing published works or other research by Cornerstone Research consultants and affiliated experts. The views expressed are solely those of the authors, who are responsible for the contents of this essay, and do not necessarily represent the views of Cornerstone Research.

Additional information about our research in securities class action filings and settlements can be found at *http://securities.cornerstone.com*. Information regarding Cornerstone Research consulting services is available through our Boston, Los Angeles, Menlo Park, New York, San Francisco, and Washington, D.C., offices as well as from *www.cornerstone.com*.



SECURITIES CLASS ACTION SETTLEMENTS: 2007 REVIEW AND ANALYSIS

The year 2007 was an active one for securities class action settlements, with 111 cases settled. The year saw the approval of the third largest securities case settlement in history: the \$3.2 billion settlement in the Tyco International matter (exceeded by the WorldCom settlement totaling \$6.2 billion and the Enron settlement totaling \$7.2 billion as of year-end 2007).¹ The Tyco settlement alone accounted for about 45% of settlement dollars in 2007. The value of cases settled in 2007 was lower than the unprecedented total in 2006. Still, excluding the four top settlements identified in the figure below, 2007 exceeded all prior years except 2006.



111 securities class action cases settled in 2007, up from 92 in 2006

1

Figure 1

This report discusses these and other findings in further detail, updating our prior reports on settlements of cases filed since passage of the Private Securities Litigation Reform Act (Reform Act) in late 1995. Our sample includes 933 class actions settled from 1996 through 2007.² Generally the charts in this report present data for the entire period studied, 1996–2007, though some, like Figure 1 above, focus on the past ten years. Cases in our sample are limited to those involving allegations of fraudulent inflation in the price of a corporation's common stock. These cases are identified by Institutional Shareholder Services' Securities Class Action Services (SCAS). For purposes of our research, the designated settlement year corresponds to the year when the hearing to approve the settlement was held. Cases involving multiple settlements are reflected in the year of the most recent partial settlement, provided certain conditions are met.³



2

The median

settlement hit an

all-time high of

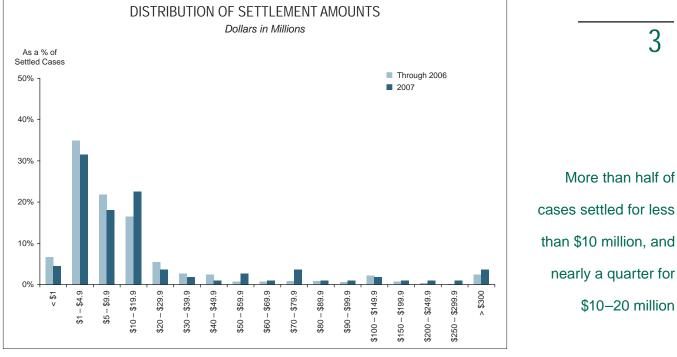
\$9 million in 2007

The median settlement amount reached a high of \$9 million in 2007, surpassing all prior median amounts for cases settled in a given year. This is partly because the percentage of cases settling for \$10–20 million increased substantially from prior years.

In contrast, the average settlement fell from the \$105 million in 2006 (\$179 million if the Enron settlement is included) described in our previous report covering 2006 to \$62.7 million in 2007. This decline is partly because in 2006 there were four settlements for more than \$1 billion (excluding Enron), while in 2007 Tyco was the only settlement for more than \$1 billion.⁴ Despite the year over year decline, the 2007 average settlement value was higher than that for cases settled from 1996–2006.


	2007	Settlements Through 2006
Minimum	\$0.4 million	\$0.1 million
Median	\$9.0 million	\$6.9 million
Average	\$62.7 million	\$54.7 million
Maximum	\$3.2 billion	\$7.4 billion
Total Amount	\$7.0 billion	\$45.0 billion

In 2007 over half of settlements were for less than \$10 million. This is a slight drop from 1996–2006, when about 65% of settlements were for less than \$10 million. But as noted, the percentage of settlements for \$10–20 million increased from prior years, with almost one-quarter settling in that range.



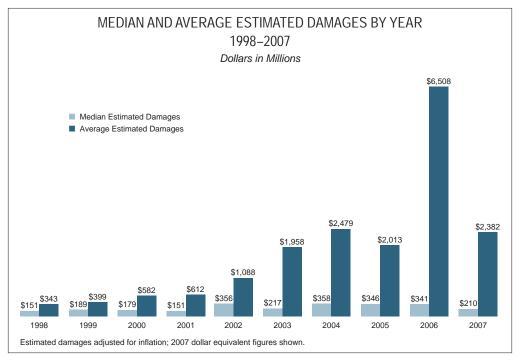


CORNERSTONE RESEARCH



For purposes of our research, we use a highly simplified approach to estimate damages, adopted with certain modifications from a methodology historically used by plaintiffs.⁵ In particular, our method makes no attempt to link shareholder losses to allegations included in the complaint. Accordingly, the "estimated damages" presented and referred to in this report are not intended to be indicative of actual damages borne by shareholders. But applying a consistent method in our calculations of estimated damages allows us to examine trends in these amounts.

Following the exceptionally high estimated damages observed in 2006, average estimated damages in 2007 returned to levels close to those in 2003–05. As described in our report covering 2006, the unusually high estimated damages that year were driven by eighteen settlements with estimated damages of more than \$5 billion—with half of those in excess of \$10 billion. In 2007 there were just ten settlements with estimated damages of more than \$5 billion.

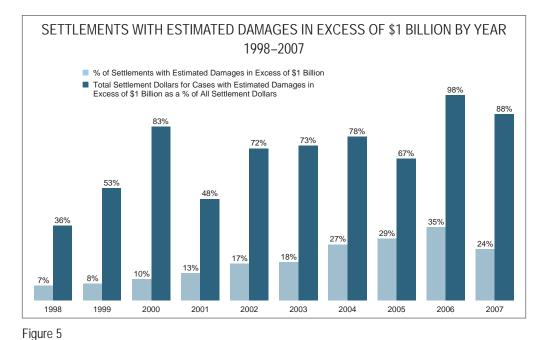


Average estimated damages returned to levels seen in 2003–05

Figure 4

The percentage of cases involving mega-damages—that is, estimated damages in excess of \$1 billion—had increased every year since 1998, peaking in 2006 at 35% of settlements. But in 2007 that share fell to 24% (twenty-seven cases), the lowest percentage since 2003.

In 2007 almost 90% of the total value of settlements involved the twenty-seven cases with estimated damages over \$1 billion.



5

The share of cases involving estimated damages above \$1 billion was the lowest since 2003

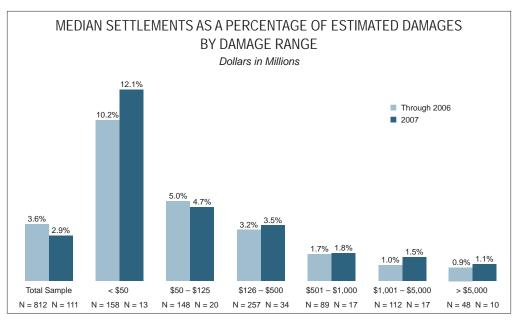
CORNERSTONE RESEARCH



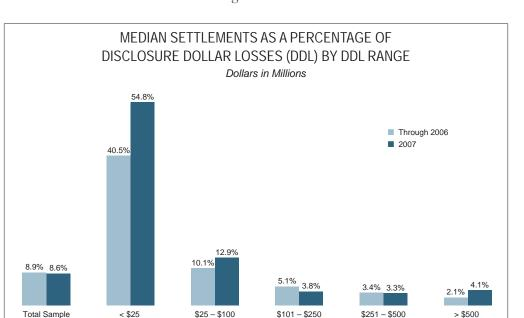
6

Settlements as a percentage of estimated damages generally decrease as estimated damages increase... As we have described in previous reports, settlements as a percentage of estimated damages generally decrease as estimated damages increase. Accordingly, following the dramatic escalation in estimated damages that began in 2002, in recent years we have generally observed lower median settlements relative to estimated damages. This pattern continued in 2007, with settlements accounting for 2.9% of estimated damages, compared with a median of 3.6% in 1996–2006.

Using regression analysis to control for other factors affecting settlement amounts, we find a statistically significant difference in the relation between settlements and estimated damages for cases with estimated damages of more than \$1 billion (that is, a dollar increase in estimated damages for these large cases is associated with a smaller increase in settlement amounts relative to other cases; for a list of control variables considered see page 16).



The figure below shows median settlements as a percentage of Disclosure Dollar Losses (DDL). DDL is calculated as the decline in the market capitalization of the defendant firm from the trading day immediately preceding the end of the class period to the trading day immediately following the end of the class period. This measure is not intended to represent an estimate of damages, as it makes no attempt to isolate movements in the defendant's stock price that are unrelated to case allegations. Nor does this measure capture additional stock price declines during the alleged class period that may affect certain purchasers' potential damage claims. Further, this measure does not apply a trading model to estimate the number of shares damaged.⁶



N = 140 N = 25

N = 76 N = 16

N = 131 N = 21

N = 212 N = 26

Settlements as a percentage of DDL generally decline as DDL increases, similar to the trend observed with estimated damages.

Figure 7

N = 774 N = 109

N = 215 N = 21

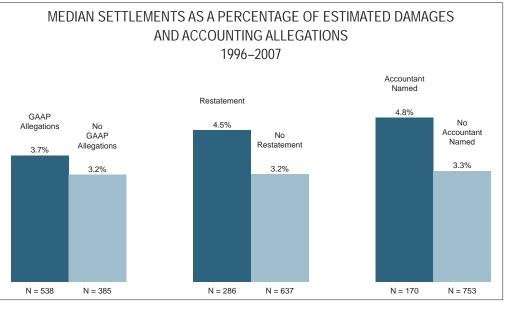
... just as settlements as a percentage of DDL generally decline as DDL increases

7

Accounting issues continued to be included in the allegations of more than 55% of cases settled through 2007. Furthermore, these cases continued to settle for a significantly higher percentage of estimated damages relative to cases not involving accounting allegations.

At about 30% of settlements in 2007, the proportion of cases involving restatement of financial statements fell for the second year in a row. More than 75% of settlements in 2007 were for cases filed in 2003 or later—thus the majority of settlements involved cases filed after the Sarbanes-Oxley Act was passed in 2002. These data are consistent with the conjecture that improvements in corporate governance are contributing to the reduced frequency of allegations involving financial statement restatements in settled securities litigation matters. Still, it is too early to conclude with any certainty the cause of the decline in the past two years, or whether this decline will persist.

Although accountants were named in less than 20% of post-Reform Act settlements through 2007, cases where an accountant was a named defendant continued to settle for the highest percentage of estimated damages among cases with accounting allegations.



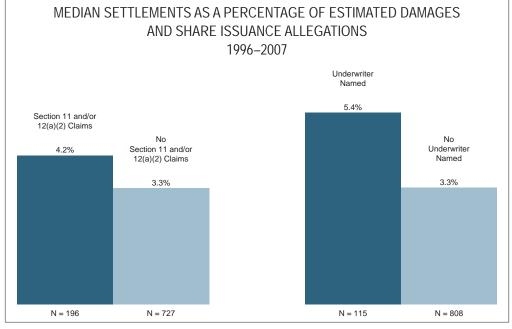


8

Accounting issues continued to be part of allegations in more than 55% of settled cases About 20% of post-Reform Act settlements involve Section 11 and/or 12(a)(2) claims, with the inclusion of cases settled in 2007 causing a slight increase from prior years. Median settlements as a percentage of estimated damages continue to be higher for these cases than for cases without these allegations. In cases involving an underwriter as a named defendant, settlements as a percentage of estimated damages are even higher.

Although there is considerable overlap between the inclusion of an underwriter as a named defendant and the presence of Section 11 and/or 12(a)(2) claims, underwriters are named in less than 15% of cases. Multiple regression analysis shows that, after controlling for the presence of an underwriter defendant and other factors, Section 11 and/or 12(a) (2) claims are not associated with a statistically significant increase in settlement amounts.

Only thirty-six cases in our sample did not involve Rule 10b-5 claims (that is, involved only Section 11 and/or 12(a)(2) claims). Median settlements are generally lower for this group of cases (3.5 million) relative to cases involving Rule 10b-5 claims, while median settlements as a percentage of estimated damages are higher (6.6%).⁷







Settlements involving Section 11 and/or 12(a)(2) claims increased slightly

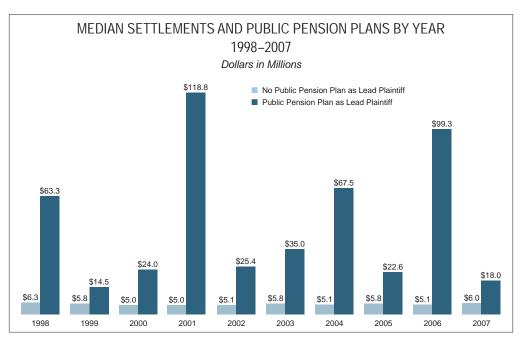
CORNERSTONE RESEARCH



Institutions were lead plaintiffs in nearly 60% of settlements In earlier years there were claims that institutions rarely served as lead plaintiffs, despite the intent of Congress to increase their participation with passage of the Reform Act. But in recent years there has been a marked increase in the percentage of cases with institutional investors serving as lead plaintiffs. In fact, institutions served as lead plaintiffs in almost 60% of settlements in 2007.

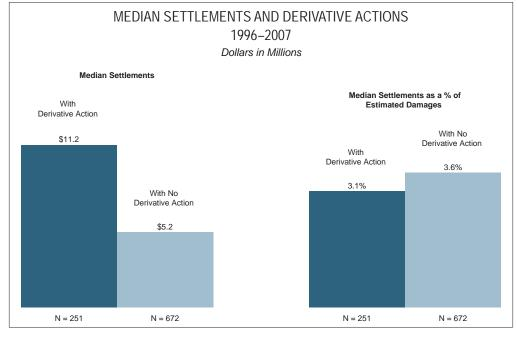
Cases involving institutional investors as lead plaintiffs are associated with significantly higher settlements. Closer analysis reveals that these higher settlements are associated with public pension plans, as opposed to other types of institutional investors.

Public pension plan involvement does not necessarily indicate a causal effect on settlement outcomes, as it is possible that these sophisticated investors choose to participate in stronger cases. In addition, part of the cause for higher settlements in these cases is because public pension plans tend to participate in larger cases. However, even controlling for estimated damages (that is, case size) and other factors that affect settlement amounts (such as the nature of the allegations), the presence of a public pension plan as lead plaintiff is associated with a statistically significant increase in settlement size. (For a list of control variables considered when testing the effect of public pension plans serving as lead plaintiffs see page 16.)



The number of cases involving companion derivative actions has been increasing in recent years.⁸ More than 55% of cases settled in 2007 were accompanied by the filing of a derivative action, compared with 45% in 2006 and 35% in 2005.⁹ Derivative cases are often resolved with changes to the issuer's corporate governance practices and little or no cash payment; this continues to be true despite the increase in corporate controls introduced after passage of the Sarbanes-Oxley Act in 2002. While settlement of a derivative action does not necessarily result in a cash payment, settlement amounts for class actions accompanied by derivative cases are significantly higher than for cases without companion derivative actions.

Derivative actions tend to be associated with larger class action cases (as measured by estimated damages and the assets of the issuer defendant) as well as class actions involving accounting allegations, actions by the Securities and Exchange Commission (SEC), and public pension plans as lead plaintiffs. These circumstances are likely to attract accompanying derivative actions, leading to the higher settlements observed in the class actions. Settlements as a percentage of estimated damages are slightly lower than for cases without accompanying derivative actions, which may reflect the larger estimated damages associated with the latter group of cases.

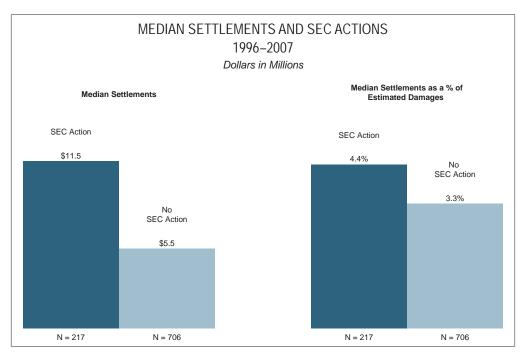


11

The number of cases involving companion derivative actions has been rising

The prevalence of derivative actions varies by jurisdiction. To examine the possibility that more substantive derivative cases are typically filed in Delaware, we investigated whether the association between accompanying derivative cases and higher class action settlements is driven by cases filed in Delaware. Using a regression analysis to control for other determinants of class action settlements, we find that derivative cases filed in states other than Delaware are also associated with statistically significant higher settlements.

The figure below shows settlements classified by whether the case was accompanied by a corresponding SEC filing of a litigation release or administrative proceeding. More than 20% of post-Reform Act settlements have involved such SEC actions. As shown, these cases are associated with significantly higher settlements, as well as higher settlements as a percentage of estimated damages.

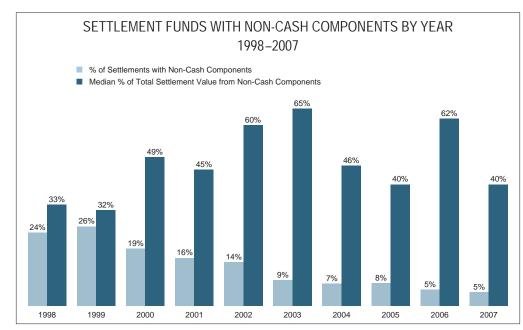




12

More than 20% of post-Reform Act settlements have involved SEC actions The percentage of settlements involving non-cash components (such as stock or warrants) has declined since 1999. In 2007, 5% of cases involved non-cash components—the same as in 2006. Non-cash components represented 40% of settlement amounts for the few cases involving them in 2007.

The inclusion of non-cash components in settlements is associated with a statistically significant increase in settlement value, even when controlling for other factors such as estimated damages and the nature of the allegations.



13

The share of settlements involving non-cash components has fallen since 1999



14

The dominance of plaintiff law firms serving as lead or co-lead counsel has shifted In prior years we reported that the law firm of Milberg Weiss Bershad Hynes & Lerach was involved as lead or co-lead plaintiff counsel in roughly half of post-Reform Act settlements. In 2004 the firm split into Milberg Weiss Bershad & Schulman (the firm has since changed its name to Milberg) and Lerach Coughlin Stoia & Robbins (since changed to Coughlin Stoia Geller Rudman & Robbins).

In 2007 William Lerach and other former lead partners of the original Milberg firm pleaded guilty to conspiracy for their role in an alleged scheme to bribe individuals to serve as plaintiffs in securities class actions. In March 2008 Melvyn Weiss pleaded guilty to a federal racketeering charge and entered into a plea agreement that included a forfeiture and criminal fine of nearly \$10 million. At the time this report was published, the Milberg firm remained a defendant in the case, which is scheduled to go to trial in August 2008.¹⁰

During 2007 Milberg's role as lead or co-lead plaintiff in securities class action settlements declined substantially relative to that of Coughlin Stoia. Even when considered together, the dominance of the two firms, as lead or co-lead plaintiff counsel, weakened in 2007 to less than half of settled cases.

Meanwhile, law firms Schiffrin Barroway Topaz & Kessler and Bernstein Litowitz Berger & Grossmann have have been steadily increasing their participation as lead or colead plaintiff counsel in securities case settlements. Aggregated through 2007, the firms represented 10% and 7%, respectively, of all settled cases in our sample.¹¹

SETTLEMENTS BY PLAINTIFF ATTORNEY							
	% of Settled Cases		Median Settlement as a % of Estimated Damages				
Plaintiff Law Firm	2007	Through 2006	2007	Through 2006			
Coughlin Stoia Geller Rudman & Robbins	37%	10%	3.5%	4.4%			
Milberg	9%	8%	1.9%	3.6%			
Milberg Weiss Bershad Hynes & Lerach*		34%		4.3%			
Subtotal	46%	52%					
Schiffrin Barroway Topaz & Kessler	14%	9%	1.3%	1.9%			
Bernstein Litowitz Berger & Grossmann	7%	7%	2.5%	4.2%			
Cohen, Milstein, Hausfeld & Toll	6%	2%	2.5%	4.6%			
Bernstein Liebhard & Lifshitz	5%	5%	1.5%	3.3%			
Weiss & Lurie	5%	1%	3.7%	2.1%			
Weiss & Yourman*		5%		3.4%			
Labaton Sucharow	5%	2%	3.7%	7.3%			
Berger & Montague	4%	8%	2.6%	3.5%			
* Predecessor Firm							

As we have observed in previous reports, the Ninth Circuit (which includes California) continues to lead in the number of settled cases, handling 22% in 2007. Following close behind was the Second Circuit—reflecting the active Southern District of New York—with 21% of settlements. Although court circuits are generally not statistically significant in explaining settlement size, settlements are higher in the Second Circuit when controlling for the effects of estimated damages and other determinants of settlement amounts.

SETTLEMENTS BY COURT CIRCUIT Dollars in Millions					
	Number of Cases		Median	dian Settlement	
Court Circuit	2007	Through 2006	2007	Through 2006	
1	9	49	\$5.5	\$5.7	
2	23	129	\$13.7	\$7.0	
3	11	76	\$7.0	\$5.8	
4	5	25	\$10.0	\$7.5	
5	8	66	\$3.5	\$5.8	
6	5	40	\$38.3	\$11.0	
7	5	42	\$17.5	\$7.3	
8	3	28	\$18.7	\$8.5	
9	24	206	\$5.0	\$6.6	
10	6	34	\$12.0	\$6.5	
11	11	83	\$3.0	\$4.5	
DC	—	2	_	\$18.5	
State	1	32	\$1.3	\$4.0	
Total	111	812	\$9.0	\$6.0	

The Ninth and Second Circuits continue to lead in the number of settled cases

15

CORNERSTONE RESEARCH SETTLEMENT PREDICTION MODEL

Features of securities cases that may affect settlement outcomes are often correlated, as noted in this report. Regression analysis makes it possible to examine the effects of these factors simultaneously. Accordingly, as part of our ongoing research on securities class action settlements, we applied regression analysis to study the determinants of settlement outcomes. Analysis performed on our sample of post-Reform Act cases settled through December 2007 reveals that variables that are important determinants of settlement amounts, either independently or in combination, include:^{12, 13}

- Simplified plaintiff-style estimated damages
- Disclosure dollar losses (DDL)
- Most recently reported total assets of the defendant firm
- Number of entries on the lead case docket
- Indicator of whether a restatement of financial statements, announced during or at the end of the class period, is involved (or, alternatively, whether GAAP violations are alleged)
- Indicator of whether intentional misstatements or omissions in financial statements were reported by the issuer
- Indicator of whether a corresponding SEC action against the issuer or other defendants is involved
- Indicator of whether an accountant is a named co-defendant
- Indicator of whether an underwriter is a named co-defendant
- Indicator of whether a corresponding derivative action is filed
- Indicator of whether estimated damages are greater than \$1 billion
- Indicator of the year when the settlement occurred
- Indicator of whether a public pension plan is a lead or co-lead plaintiff
- Indicator of whether non-cash components, such as stock or warrants, make up a portion of the settlement fund
- Indicator of whether securities other than common stock are alleged to be damaged
- Indicator of whether the case was filed in the Second Circuit

Settlements are higher when estimated damages, decline in market capitalization, defendant asset size, or number of docket entries are higher. Settlements are also higher in the presence of a restatement of financials or GAAP violation, intentional misstatements or omissions in financials reported by issuer, a corresponding SEC action, an accountant named as co-defendant, an underwriter named as co-defendant, a corresponding derivative action, a public pension plan involved as lead plaintiff, a non-cash component to the settlement, case filed in the Second Circuit, or securities other than common stock alleged to be damaged. Settlements are lower if the settlement occurred in 2002 or later or if estimated damages exceed \$1 billion.

About 70% of the variation in settlement amounts can be explained by the variables applied in our settlement estimation model.

16

CONCLUSION

In 2007 average estimated damages returned to the escalated levels experienced in 2003–05 but declined from the extraordinarily high amounts of 2006. Following the trend in estimated damages, average settlements and the total value of settled cases in 2007 fell relative to 2006, but remained higher than all post-Reform Act years prior to 2006.

In recent years the dramatic increases in average and total settlements have been driven by a small number of extremely large cases. But 2007 saw an increase in middle range settlements (those of \$10–20 million), contributing to an increase in the median settlement to \$9 million—the highest amount to date.

Other findings from cases settled in 2007 include the notable facts that the proportion of settlements involving a restatement of financial statements declined for the second year in a row, the plaintiff law firms of Milberg and Coughlin Stoia were less dominant in their involvement in settled cases, and institutional investor involvement as lead or co-lead plaintiffs continued to increase, reaching 60% of settlements.



17

SAMPLE AND DATA SOURCES



18

The sample of cases discussed in this report is from Institutional Shareholder Services' Securities Class Action Services (SCAS). Our database is limited to cases alleging fraudulent inflation in the price of a corporation's common stock (that is, excluding cases filed only by bondholders, preferred stockholders, and the like, as well as cases alleging fraudulent depression in price). Our sample is also limited to cases alleging Rule 10b-5, Section 11, and/or Section 12(a)(2) claims brought by purchasers of a corporation's common stock. These criteria are imposed to ensure data availability and to provide a relatively homogeneous set of cases in terms of the nature of the allegations.

In addition to SCAS, data sources include Factiva, Bloomberg, the University of Chicago's Center for Research in Security Prices (CRSP), Standard & Poor's Compustat, court filings and dockets, SEC registrant filings, SEC litigation releases and administrative proceedings, LEXIS-NEXIS, and the public press.

ENDNOTES

- Although the WorldCom and Enron settlements were composed of a number of partial settlements, we categorize WorldCom as a 2005 settlement and Enron as a 2006 settlement. In 2000 the Cendant matter settled for slightly less than the Tyco settlement, coming in fourth for cases settled to date, with \$3.1 billion awarded to common stockholders.
- 2. For all figures involving "estimated damages," nine settlements are excluded for lack of available stock price data, and the WorldCom settlement is excluded because most of the amounts settled in the case relate to liability associated with bond offerings (and our research does not compute damages related to securities other than common stock).
- 3. Movements of partial settlements between years can cause differences in amounts reported for prior years from those presented in earlier reports. For a settlement to be moved from inclusion in an earlier to a more recent year, the subsequent partial settlement must be at least half of the then-current settlement total.
- 4. Overall there were fourteen settlements in 2006 that settled for more than \$100 million, but only nine in 2007.
- 5. Our simplified plaintiff-style model is applied to common stock only. For all cases involving Rule 10b-5 claims, damages are determined from a market-adjusted backward value line. For cases involving only Section 11 and/or 12(a)(2) claims, damages are determined from a model that caps per share damages at the offering price. A volume reduction of 50% for shares traded on NASDAQ and 20% for shares listed on NYSE or AMEX is used. Finally, no adjustments for institutions, insiders, or short sellers are made to the float.
- 6. DDL information is presented in Figure 7 to provide a benchmark for the convenience of readers, since the measure is simple to compute and does not require application of a trading model.
- In 2007 there were five settlements with only Section 11 and/or 12(a)(2) claims. The median settlement for those cases was \$4.4 million and the median settlement as a percentage of estimated damages was 13.5%.
- For the purposes of this report, a derivative action—generally a case filed against officers and directors on behalf of the issuer corporation—must have allegations similar to the class action in nature and time period to be considered an accompanying action.
- 9. Data for 2005 and 2006 are presented in prior reports.
- 10. See http://www.usdoj.gov/usao/cac/pressroom/pr2008/030.html.
- 11. In cases with co-lead counsel, cases are tallied for all law firms involved and may result in some settlements being counted more than once.
- 12. Our settlements database includes publicly available and measurable information about settled cases. Nonpublic or nonmeasurable factors such as case merits or the limits of available insurance are not reflected in the model to the extent that such factors are not correlated with the variables that are accessible to us (that is, publicly available and measurable factors).
- 13. Due to the presence of extreme observations in the data, logarithmic transformations are applied to settlement amounts, estimated damages, decline in market capitalization, the defendant's total assets, and the number of docket entries.

ABOUT THE AUTHORS

Laura E. Simmons Ph.D., University of North Carolina at Chapel Hill M.B.A., University of Houston B.B.A., University of Texas at Austin

Laura Simmons is a senior advisor to Cornerstone Research and has over sixteen years of experience in accounting practice and economics consulting. She is a certified public accountant and for the last eleven years has specialized in accounting issues arising in complex commercial litigation, including securities, breach-of-contract, and intellectual property matters. Her experience in securities litigation has involved analysis of damage and liability issues for both equity and fixed income securities. She has served as a testifying expert in cases involving accounting analyses and research on securities lawsuits.

Dr. Simmons's research on pre- and post-Reform Act securities litigation settlements has been published in a number of reports and is frequently cited in the public press and legal journals. She has spoken at various conferences and appeared as a guest on CNBC addressing the topic of securities case settlements. From 1986 to 1991, she was an accountant with Price Waterhouse.

Ellen M. Ryan M.B.A. in International Management, American Graduate School of International Management B.A., Saint Mary's College

Ellen Ryan is a manager in the securities practice in the Boston office of Cornerstone Research. She has consulted on economic and financial issues in a wide variety of cases including securities class action lawsuits, financial institution breach-ofcontract matters, and antitrust litigation. Ms. Ryan also has supported testifying witnesses in corporate governance and breach-of-fiduciary duty matters. Prior to joining Cornerstone Research, Ms. Ryan worked for Salomon Brothers in New York and Tokyo.

CORNERSTONE RESEARCH PUBLICATIONS

Securities Class Action Case Filings 2007: A Year in Review

Securities Class Action Case Filings: 2007 Mid-Year Assessment

Securities Class Action Case Filings 2006: A Year in Review

Securities Class Action Case Filings: 2006 Mid-Year Assessment

Securities Class Action Settlements: 2006 Review and Analysis Laura E. Simmons and Ellen M. Ryan

Post-Reform Act Securities Settlements: 2005 Review and Analysis Laura E. Simmons and Ellen M. Ryan

Post-Reform Act Securities Settlements: Updated through December 2004 Laura E. Simmons and Ellen M. Ryan

Demystifying Financial Derivatives *René M. Stulz*

Estimating Damages in Securities Fraud Cases *William H. Beaver and James K. Malernee*

Stock Trading Behavior and Damage Estimation in Securities Cases William H. Beaver, James K. Malernee, and Michael C. Keeley

Market Maker Activity on Nasdaq: Implications for Trading Volume John F. Gould and Allan W. Kleidon

Estimating Damages in Patent Infringement Cases: An Economic Perspective *Michael C. Keeley*

The Corporate Veil: When Is a Subsidiary Separate and Distinct from Its Parent? Ben C. Ball, Jr., Matthew S. Miller, and Christine S. Nelson

CORNERSTONE RESEARCH OFFICES

Boston

699 Boylston Street, 5th Floor Boston, MA 02116-2836 617.927.3000

Los Angeles

633 West Fifth Street, 31st Floor Los Angeles, CA 90071-2005 213.553.2500

Menlo Park

1000 El Camino Real, Suite 250 Menlo Park, CA 94025-4327 650.853.1660

New York

599 Lexington Avenue, 43rd Floor New York, NY 10022-7642 212.605.5000

San Francisco

353 Sacramento Street, 23rd Floor San Francisco, CA 94111-3685 415.229.8100

Washington

1919 Pennsylvania Avenue, N.W., Suite 600 Washington, DC 20006-3420 202.912.8900

www.cornerstone.com securities.cornerstone.com

